

# **DS-1618ZJ**

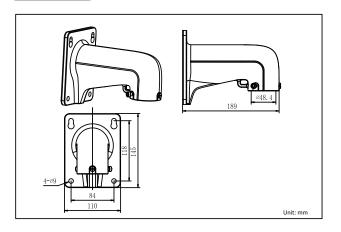
Short Arm Wall Mount Bracket



## **Features:**

- Aluminum alloy material with surface spray treatment
- Exquisite and small design
- Design of safety rope for more convenient installation

#### **Dimension:**



## **Order Model:**

DS-1618ZJ

#### Parameter:

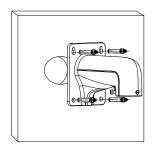
Model	DS-1618ZJ
Parameter	Short Arm Wall Mount Bracket
Appearance	Hikvision White
Range of	For speed dome wall mount
Application	
Material	Aluminum Alloy
Dimension	110×145×189mm
Weight	550g

## Notice:

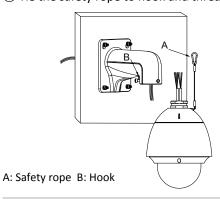
- The bracket should be installed on plat wall
- Load capacity of pole should be more than 3 times the weight of camera and bracket
- Load capacity of clamp is 30KG

# **Installation Step:**

① Choose appropriate wall for bracket installation

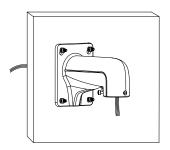


③ Tie the safety rope to hook and thread the cable



Note: The actual bracket may vary from the picture above.

② Thread the cable



④ Install the speed dome and screw up the set screw; installation complete

